Facility

SARS COV2 Testing 💿

TESTING AVAILABILITY: Does the LTCF have the ability to perform or to obtain resources for performing SARS-CoV-2 viral testing (NAAT [PCR] or antigen) on all residents, staff and facility personnel if needed?*

Answer "Yes" if the LTCF can perform COVID-19 viral testing, if there was a need to do so, or are able to obtain resources needed from outside sources, such as laboratories, health department, outbreak response team etc.



CURRENT CENSUS: Total number of beds that are currently occupied.*



RESIDENTS: Do you have any new Resident COVID admissions, cases, or deaths to report? OR Do you have new resident deaths or Influenza cases to report?*

| 0 | O |
|-----|----|
| Yes | No |


Staff and Personnel Impact 💌

STAFF: Do you have new HCP cases or deaths to report? OR Do you have new HCP Influenza cases to report?*

| 0 | 0 |
|-----|----|
| Yes | No |

Urgent Needs 💌

Do you have an urgent staffing need over the next 48 hours?*



Urgent Needs 💌

Do you have any urgent PPE needs in the next 48 hours?*



RESIDENTS: Do you have any new Resident COVID admissions, cases, or deaths to report? OR Do you have new resident deaths or Influenza cases to report?*





Resident Impact 👻

ADMISSIONS: New residents admitted or re-admitted who were previously hospitalized and treated for COVID-19 since the last time counts were reported.*

Enter the number of residents **newly** admitted or readmitted to the LTCF from a hospital where they were treated for suspected or laboratory positive COVID-19. Include only newly admitted or readmitted residents since the last date these counts were entered, regardless if the resident(s) is still in the facility.

 12^{3}

CONFIRMED: Residents with new laboratory positive COVID-19 since the last time counts were reported.*

Since the last date Confirmed Counts (laboratory positive COVID-19 test result) were entered, enter the number of residents with a **new** laboratory-positive COVID-19 test result, including residents who remain in the LTCF, as well as residents who were transferred out of the facility, admitted to another facility, or died.

 12^3

COVID-19 DEATHS: Residents with suspected or laboratory positive COVID-19 who died in the facility or another location since the last time counts were reported.*

Since the last date COVID-19 Death Counts were entered, enter the total number of new deaths for both, residents suspected of having COVID-19 **AND** residents with laboratory positive COVID. This includes residents that died in the LTCF or another location.

 12^{3}

TOTAL DEATHS: Residents who have died in the facility or another location since the last time counts were reported.*

Since the last date the Total Deaths were entered, enter the number of residents who have died for any reason in the LTCF or another location. Note:Include both COVID-19 related deaths AND non-COVID-19 related deaths.

123

INFLUENZA: Number of residents with new influenza (flu).*

Resident Impact 👻

ADMISSIONS: New residents admitted or re-admitted who were previously hospitalized and treated for COVID-19 since the last time counts were reported.*

Enter the number of residents **newly** admitted or readmitted to the LTCF from a hospital where they were treated for suspected or laboratory positive COVID-19. Include only newly admitted or readmitted residents since the last date these counts were entered, regardless if the resident(s) is still in the facility.

CONFIRMED: Residents with new laboratory positive COVID-19 since the last time counts were reported.*

Since the last date Confirmed Counts (laboratory positive COVID-19 test result) were entered, enter the number of residents with a **new** laboratory-positive COVID-19 test result, including residents who remain in the LTCF, as well as residents who were transferred out of the facility, admitted to another facility, or died.

12³ 2

Vaccination Status of Residents with a Newly Confirmed SARS-CoV-2 Viral Test Result:

Not Vaccinated: Include residents who have not been vaccinated with a COVID-19 vaccine OR residents whose first dose was administered 13 days or less before the specimen collection pate.*

12³ 0

Partial Vaccination: Include residents who have received Only 1dose of a two-dose mRNA vaccine (for example Moderna, PfizerBioNTech, or dose 1 of unspecified COVD-19 vaccine).*

12³ 0

Complete Primary Vaccination Series: Include residents who have received Dose 1 and Dose 2 of a two-dose mRNA vaccine (for example, Moderna or Pfizer-PioNTech, or dose 1 and 2 of unspecified COVID-19 vaccine) OR 1 Dose of the Janssen COVID-19 Vaccine.*

12³ 0

Complete Primary Vaccination Series: Include residents who have received Dose 1 and Dose 2 of a two-dose mRNA vaccine (for example, Moderna or Pfizer-BioNTech, or dose 1 and 2 of unspecified COVID-19 vaccine) OR 1 Dose of the Janssen COVID-19 Vaccine.*

| 12 ³ 2 | | | |
|-------------------|--|--|--|
| | | | |

Residents who received at least one or more booster dose of COVID-19 vaccine:

One Booster: Include residents who have received only one booster dose of COVID-19 vaccine (any manufacturer) AND 14 days or more have passed before the specimen collection date.*

12³ 0

Two or More Boosters: Include residents who have received two or more booster doses of COVID-19 vaccine since March 29, 202. AND 14 days or more have passed before the specimen collection date.*

123 2

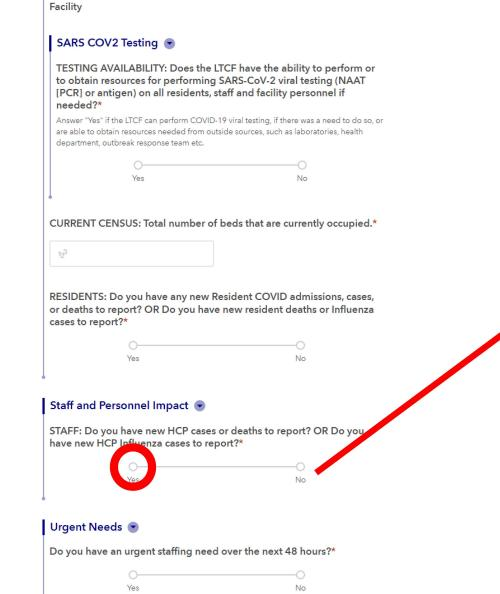
Additional or Booster Vaccination: Include newly positive residents who have received any additional dose(s) or booster dose(s) of COVID19 vaccine (any manufacturer) AND 14 days or more have passed before the specimen collection date.*

123 2

Up to Date: Include residents who are up to date with COVID-19 vaccines 14 days or more before the specimen collection date. Note: Please review the current definition of up to date https://www.cdc.gov/nhsn/pdfs/hps/covidvax/UpToDateGuidance-May2022-508.pdf*

|--|





Urgent Needs 💌

Do you have any urgent PPE needs in the next 48 hours?*



Staff and Personnel Impact 💌

STAFF: Do you have new HCP cases or deaths to report? OR Do you have new HCP Influenza cases to report?*



Staff and Personnel Cases 💌

CONFIRMED: Staff and facility personnel with new laboratory positive COVID-19 since the last time counts were reported.*

Enter the number of staff and facility personnel who have newly been identified as having a laboratory positive COVID-19 test result since the last date that Confirmed COVID-19 counts were entered for staff and facility personnel. **Note:** Staff and facility personnel include anyone working or volunteering in the facility, which includes, but not limited to contractors, temporary staff, resident care givers, shared staff, etc.

1₂3 2

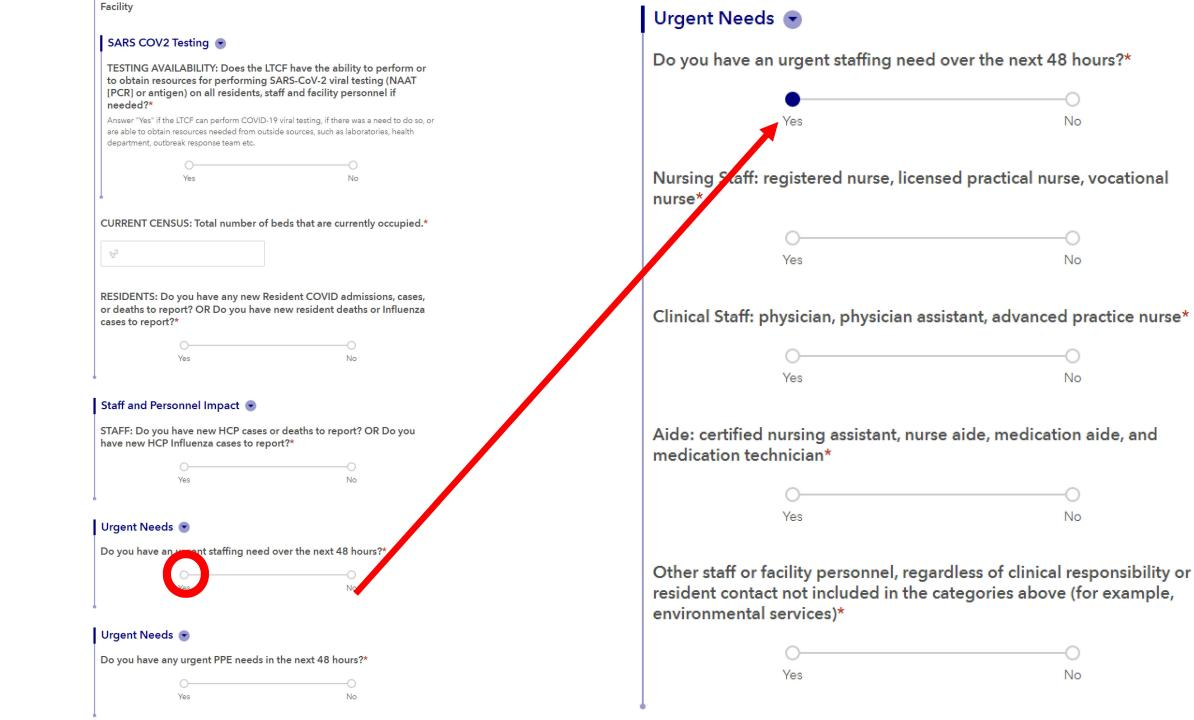
COVID-19 DEATHS: Staff and facility personnel with new suspected or laboratory positive COVID-19 who died since the last time counts were reported.*

Enter the total number of **new** deaths for staff and facility personnel with suspected or laboratory positive COVID-19 that have occurred since the last date the COVID-19 Death count for staff and facility personnel was entered. Only include new deaths since the last time these counts were entered in the Module.

12³ 0

INFLUENZA: Number of staff and facility personnel above with new influenza (flu).*


12³ 0





Urgent Needs 👻

Do you have any urgent PPE needs in the next 48 hours?*



Have you reached out to your local Public Health Office or Medical Health Operational Area Coordinator (MHOAC) in the last 24 hours to place a resource request for this need?

